

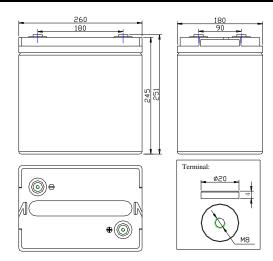


#### **Specifications**

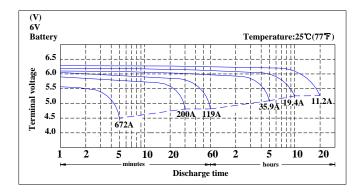
No	ominal Voltage	6V			
Rated Ca	pacity (20 hour rate)	224AH			
	Total Height	<b>451</b> (0.00° L )			
	(with terminals)	251mm(9.88inches)			
Dimension	Height	245mm(9.64inches)			
	Length	260mm(10.24inches)			
	Width	180mm(7.09inches)			
	Weight	Approx.31.0kg (68.34Ibs)			

#### **Characteristics**

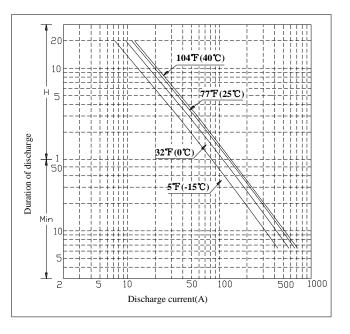
Gerry		20 hour ra	224AH				
Capa	25°C)	10 hour ra	19.4AH				
// <b>r</b> (,		5 hour ra	179AH				
Internal R	Resistance	Full charg	1.7mΩ				
		104°F (40°C	102%				
Capacity affected by Temperature		77°F(25°C	100%				
		32°F(0°C)	85%				
(20 hour rate)		5°F(-15°C)	65%				
Self-Discharge 77°F(25°C)		Capacity a	91%				
		Capacity a	82%				
		Capacity a	64%				
Standard	Terminal	M8					
Max. Di Current 7'	8	2000A (5s)					
R	eserve Capaci	ty	@ 25Amps	441Min			
(Minutes to 5.25V at 80°F (27°C)			@ 75Amps	113Min			
Charging	Grah	Initial Charging Current 45A Or Small					
(Constant	Cycle	7.25V~7.45V/77°F(25°C)					
Voltage)	Float	6.8V~6.9V/77°F(25°C)					



### Discharge characteristics 77°F(25°C)



## Duration of discharge vs. Discharge current



# Constant Current Discharge Rating Amperes @ 77 °F (25°C)

Cut off voltage V/cell	30M	45M	1H	2H	3Н	5H	8H	10H	12H	20H	24H
1.75V	197.6	148	116	66.1	48.9	34.2	23.5	19.4	16.6	11.2	9.52

FULLRIVER

DC BATTERIES

This information is generally descriptive only and is not intended to make or imply any representation, guarantee or warranty with respect to any cells and batteries. Cell and battery designs/specification are subject to modification without notice. Contact Fullriver for the latest information.