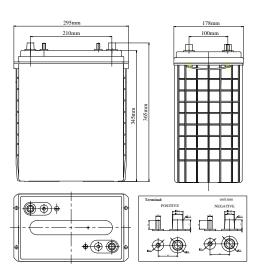


Specifications

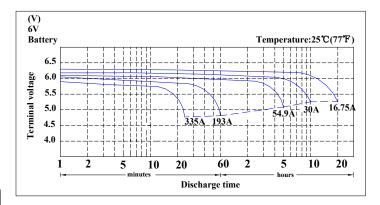
No	minal Voltage	6V			
Rated Ca	pacity (20 hour rate)	335AH			
	Total Height (with terminals)	365mm(14.37inches)			
Dimension	Height	345mm(13.58inches)			
	Length	295mm(11.61inches)			
	Width	178mm(7.01inches)			
	Weight	Approx. 47.8kg (105.38Ibs)			

Characteristics

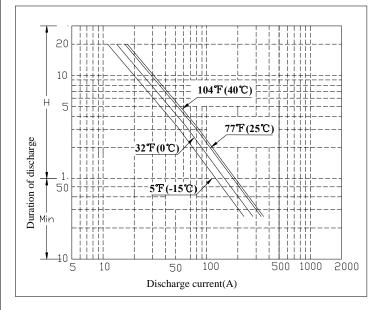
6	•.	20 hour ra	335AH				
Capa	acity 25°C)	10 hour ra	300AH				
77 F (5 hour ra	274AH				
Internal I	Resistance	Full charg	1.6mΩ				
		104ፑ(40℃	102%				
Capacity affected		77°F(25°C	100%				
by Temperature (20 hour rate)		32°F(0°C)	85%				
		5°F(-15°C)	65%				
Self-Discharge 77F (25°C)		Capacity a	91%				
		Capacity a	82%				
		Capacity a	64%				
Standard	Terminal	DT					
Max. Discharge Current 77°F(25°C)		2000A (5s)					
R	eserve Capaci	ty	@ 25Amps	751Min			
(Minutes	s to 5.25V at 80)°F(27°C)	@ 75Amps	184Min			
Charging	Cruele	Initial Charging Current 67A Or Small					
(Constant	Cycle	7.25V~7.45V/77ŦF(25℃)					
Voltage)	Float	6.8V~6.9V/77°F(25°C)					



Discharge characteristics 77°F(25℃)



Duration of discharge vs. Discharge current



Constant Current Discharge Rating Amperes @ 77 °F (25°C)

Cut off voltage V/cell	30M	45M	1H	2H	3Н	5H	8H	10H	12H	20H	24H
1.75V	301.5	222.6	184.3	102.4	75.9	53.2	36.4	30.0	25.7	16.8	14.0

FULLRIVER

DC BATTERIES

This information is generally descriptive only and is not intended to make or imply any representation, guarantee or warranty with respect to any cells and batteries. Cell and battery designs/specification are subject to modification without notice. Contact Fullriver for the latest information.