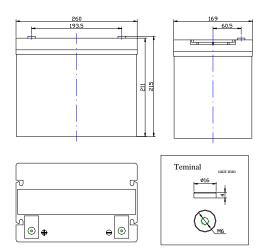


## **Specifications**

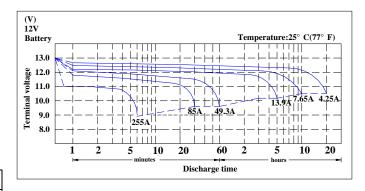
No	minal Voltage	12V			
Rated Ca	pacity (20 hour rate)	85AH			
	Total Height (with terminals)	215mm(8.46 inches)			
Dimension	Height	211mm(8.31 inches)			
	Length	260mm(10.24inches)			
	Width	169mm(6.65inches)			
	Weight	Approx.25.1kg (55.34Ibs)			

#### **Characteristics**

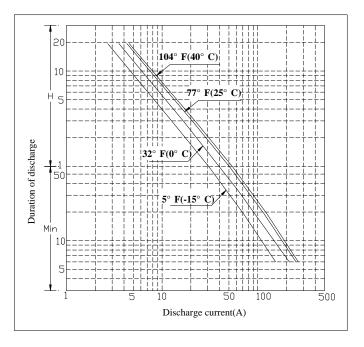
Can	acity		20 hour ra	85AH					
Capacity 77°F (25°C)		10 hour ra	76.5AH						
		5 hour ra	5 hour rate (13.9A to 10.2Volts)						
Internal Resistance		Full charg	5.3m Ω						
Capacity affected by Temperature (20 hour rate)		104°F(40°C	102%						
		77°F (25°C	100%						
		32°F(0°C)	85%						
		5°F(-15°C)	65%						
Self-Discharge 77 Tr(25°C)			Capacity a	91%					
		77	Capacity a	82%					
		Capacity a	64%						
Standard Terminal			M6						
Max. Discharge		1000 4 (7 )							
Current 77°F(25°C)		1000A (5s)	1						
Performance		Crank 30-sec amps to	600A						
		(							
		(.	Cold Cra 30-sec amps to	510A					
Reserve Capacit			ty	@ 25Amps	145Min				
(Minutes to 10.5V at 80°F (27			0°F(27°C)	@ 75Amps	34Min				
Charging (Constant Voltage)	Cycle		Initial Charging Current 17A Or Small 14.5V~14.9V/77T (25°C)						
	Flo	oat	13.6V~13.8V/77°F(25°C)						



Discharge characteristics 77°F(25°C)



## Duration of discharge vs. Discharge current



# Constant Current Discharge Rating Amperes @ 77 °F (25°C)

Cut off voltage V/cell	15M	30M	45M	1H	2H	3Н	5H	8H	10H	12H	20H	24H
1.75V	123	79	58	48.3	25.6	19.2	13.5	9.2	7.65	6.52	4.25	3.56

#### FULLRIVER

DC BATTERIES

This information is generally descriptive only and is not intended to make or imply any representation, guarantee or warranty with respect to any cells and batteries. Cell and battery designs/specification are subject to modification without notice. Contact Fullriver for the latest information.