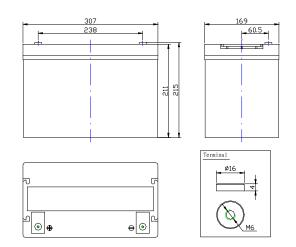


Specifications

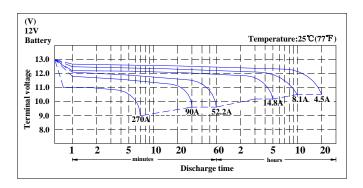
No	minal Voltage	12V		
Rated Ca	pacity (20 hour rate)	90AH		
	Total Height (with terminals)	215mm(8.46 inches)		
Dimension	Height	211mm(8.31 inches) 307mm(12.09inches)		
	Length			
	Width	169mm(6.65inches)		
	Weight	Approx.28.7kg (63.14Ibs)		

Characteristics

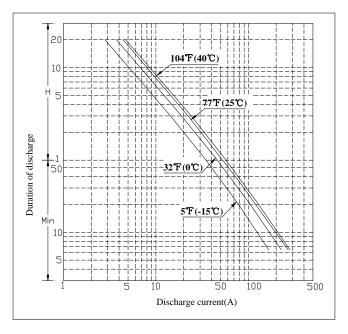
Capacity 77℉(25℃)			20 hour ra	90AH					
		10 hour ra	81AH						
		5 hour ra	74AH						
Internal Resistance		Full charg	4.5m Ω						
Capacity affected by Temperature (20 hour rate)		104°F (40°C	102%						
		77°F (25°C	100%						
		32°F(0°C)	85%						
		5°F(-15°C)	65%						
Self-Discharge 77°F (25°C)		Capacity a	91%						
		Capacity a	82%						
		Capacity a	64%						
Standard Terminal			M6						
Max. Discharge Current 77°F (25°C)			1000A (5s)						
Cranking (Performance		Crank 30-sec amps to	630A						
		(3	Cold Cranking Amps (30-sec amps to 7.2V @ 0° F (-18° C)						
R	Reserve Capacity			@ 25Amps	140Min				
(Minutes to 10.5V at 80°F (27°C)			0°F(27℃)	@ 75Amps	38Min				
Charging (Constant Voltage)	Су	cle	Initial Charging Current 18A Or Small 14.5V~14.9V/77°F(25°C)						
	Float		13.6V~13.8V/77°F(25°C)						



Discharge characteristics 77°F(25°C)



Duration of discharge vs. Discharge current



Constant Current Discharge Rating Amperes @ 77 °F (25°C)

Cut off voltage V/cell	15M	30M	45M	1H	2H	3Н	5H	8H	10H	12H	20H	24H
1.75V	130	84	62	51.2	27.1	20.4	14.3	9.8	8.10	6.90	4.50	3.77

FULLRIVER

DC BATTERIES

This information is generally descriptive only and is not intended to make or imply any representation, guarantee or warranty with respect to any cells and batteries. Cell and battery designs/specification are subject to modification without notice. Contact Fullriver for the latest information.